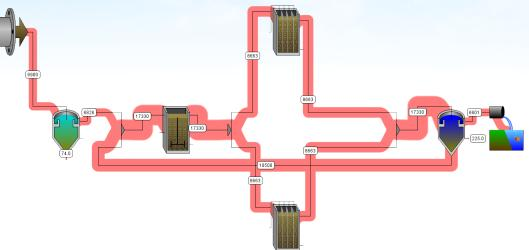
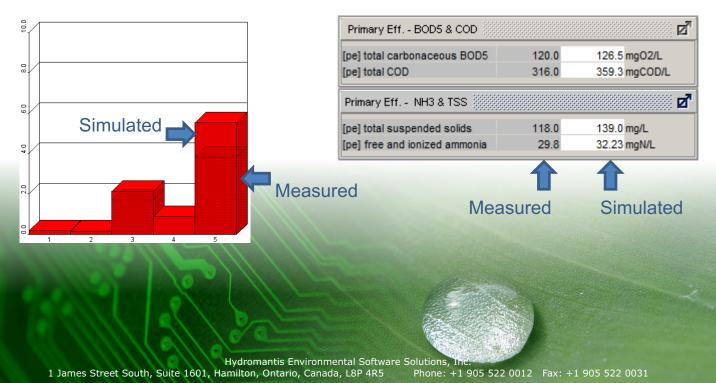


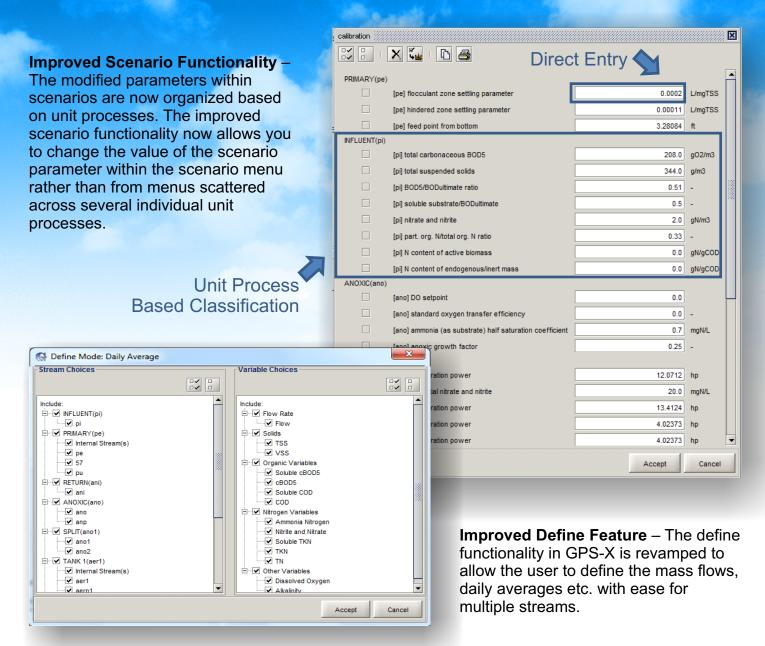
Interface and Output Enhancements:

Sankey Mass-Flow Diagram - Visualize the mass flows of different model variables on Sankey diagrams. The Sankey diagram can be created from GPS-X interface and printed or copied to reports.

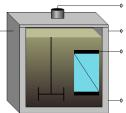


Data Comparison Functionality – The measured and predicted values for steady state simulation now can be compared on digital outputs, tabular outputs and bar charts for easy visualization and efficient calibration.





Anaerobic Membrane Bioreactor - The new anaerobic MBR object combines the anaerobic digestion model with the completely-mixed MBR model to allow users to model anaerobic treatment systems with membrane filtration.



Miscellaneous Model Updates - Many small improvements and calculation corrections were also implemented to improve overall results.

Preconfigured Layouts - The preconfigured layouts have been expanded to include a wider range of COD, nitrification/denitrification, EBPR and advanced BNR plant designs. A new layout browsing feature lets users easily see the plant configuration and background information while browsing through the newly expanded collection.

+ much more. www.hydromantis.com



Hydromantis Environmental Software Solutions, Inc. 1 James Street South, Suite 1601, Hamilton, Ontario, Canada, L8P 4R5

Phone: +1 905 522 0012 Fax: +1 905 522 0031